Splay Trees

Disadvantage of balanced search trees:

- worst case; no advantage for easy inputs
- additional memory required
- complicated implementation

Splay Trees:

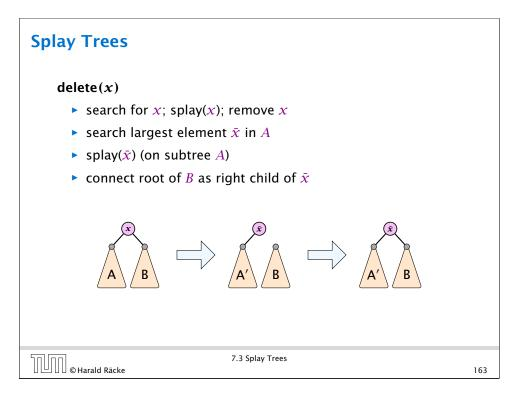
- + after access, an element is moved to the root; splay(x) repeated accesses are faster
- only amortized guarantee
- read-operation change the tree

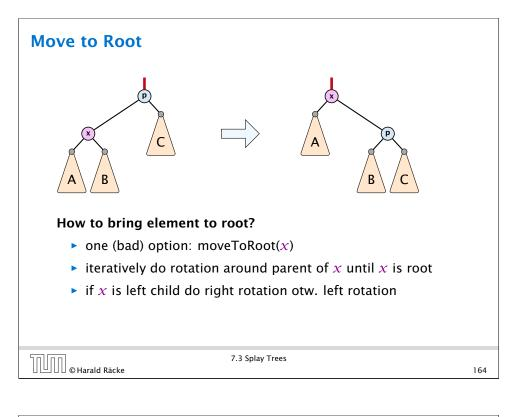
U © Harald Räcke

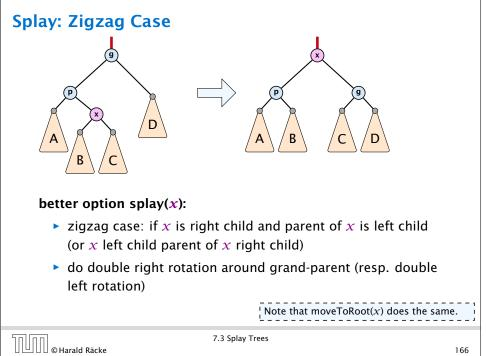
160

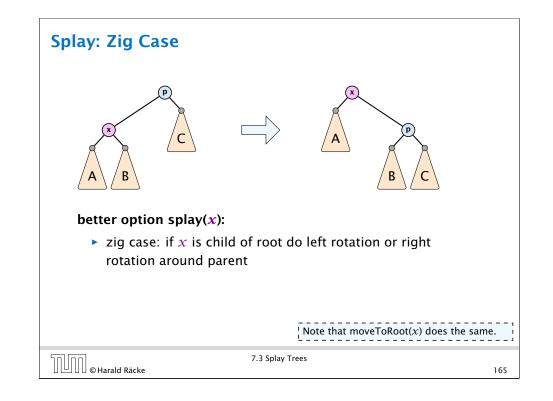
162

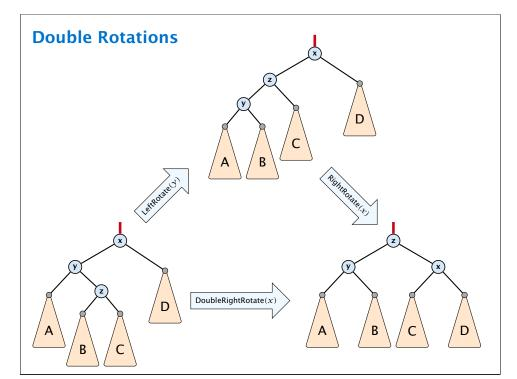
Splay Trees find(x) • search for x according to a search tree • let \bar{x} be last element on search-path • splay(\bar{x})

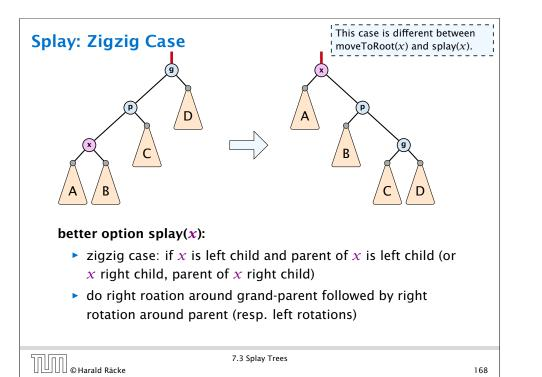


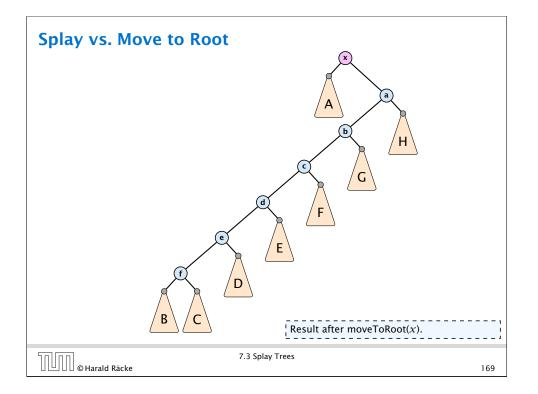


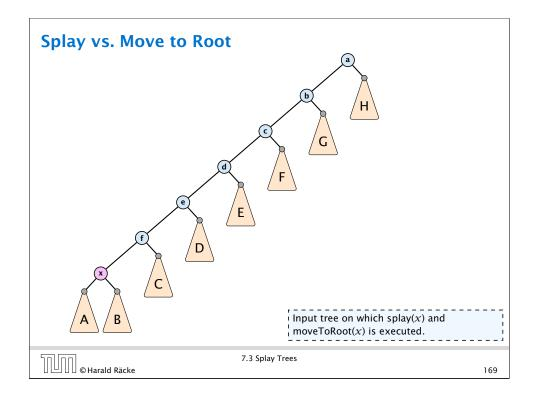


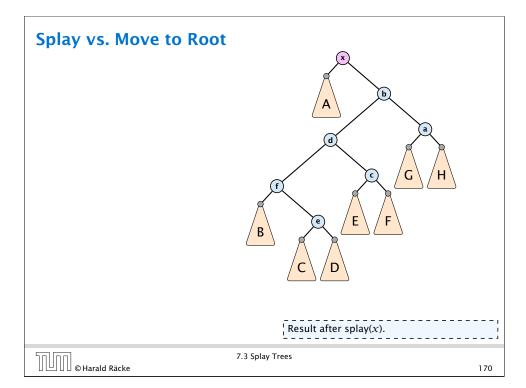












Static Optimality

Suppose we have a sequence of m find-operations. find(x) appears h_x times in this sequence.

The cost of a static search tree *T* is:

$$cost(T) = m + \sum_{x} h_x \operatorname{depth}_T(x)$$

The total cost for processing the sequence on a splay-tree is $\mathcal{O}(\cos t(T_{\min}))$, where T_{\min} is an optimal static search tree.

	depth _T (x) is the number of edges on a path from the root of T to x . Theorem given without proof.	
CHarald Räcke	7.3 Splay Trees	71

Lemma 1

Splay Trees have an amortized running time of $O(\log n)$ for all operations.

Dynamic Optimality

Let S be a sequence with m find-operations.

Let A be a data-structure based on a search tree:

- the cost for accessing element x is 1 + depth(x);
- after accessing x the tree may be re-arranged through rotations;

Conjecture:

A splay tree that only contains elements from *S* has cost O(cost(A, S)), for processing *S*.

© Harald Räcke

7.3 Splay Trees

Amortized Analysis

Definition 2

GHarald Räcke

A data structure with operations $op_1(), \ldots, op_k()$ has amortized running times t_1, \ldots, t_k for these operations if the following holds.

Suppose you are given a sequence of operations (starting with an empty data-structure) that operate on at most n elements, and let k_i denote the number of occurences of $op_i()$ within this sequence. Then the actual running time must be at most $\sum_i k_i \cdot t_i(n)$.

Potential Method

Introduce a potential for the data structure.

- $\Phi(D_i)$ is the potential after the *i*-th operation.
- Amortized cost of the *i*-th operation is

$$\hat{c}_i = c_i + \Phi(D_i) - \Phi(D_{i-1}) \ .$$

• Show that $\Phi(D_i) \ge \Phi(D_0)$.

Then

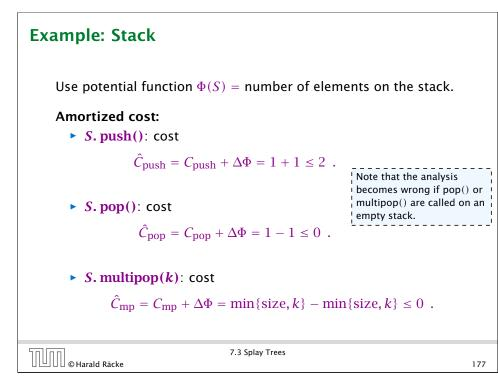
$$\sum_{i=1}^{k} c_i \le \sum_{i=1}^{k} c_i + \Phi(D_k) - \Phi(D_0) = \sum_{i=1}^{k} \hat{c}_i$$

This means the amortized costs can be used to derive a bound on the total cost.

7.3 Splay Trees

וחחווחר	© Harald Räcke
	© Harald Räcke

175



Example: Stack

Stack

- S. push()
- ► *S*.pop()
- S. multipop(k): removes k items from the stack. If the stack currently contains less than k items it empties the stack.
- The user has to ensure that pop and multipop do not generate an underflow.

Actual cost:

- S. push(): cost 1.
- ► S. pop(): cost 1.
- ► *S*.multipop(*k*): cost min{size, *k*} = *k*.

```
Marald Räcke
```

```
7.3 Splay Trees
```

176

Example: Binary Counter

Incrementing a binary counter:

Consider a computational model where each bit-operation costs one time-unit.

Incrementing an n-bit binary counter may require to examine n-bits, and maybe change them.

Actual cost:

- Changing bit from 0 to 1: cost 1.
- Changing bit from 1 to 0: cost 1.
- Increment: cost is k + 1, where k is the number of consecutive ones in the least significant bit-positions (e.g, 001101 has k = 1).

Example: Binary Counter

Choose potential function $\Phi(x) = k$, where k denotes the number of ones in the binary representation of x.

Amortized cost:

• Changing bit from 0 to 1:

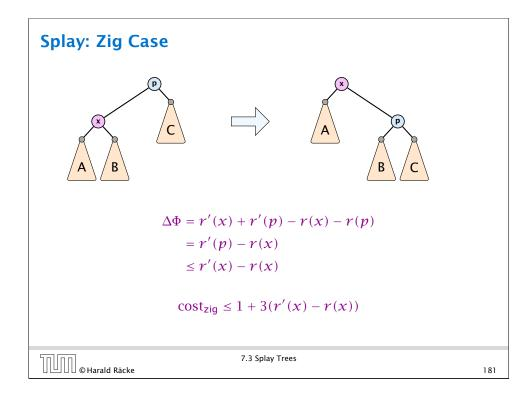
$$\hat{C}_{0\rightarrow1}=C_{0\rightarrow1}+\Delta\Phi=1+1\leq2$$
 .

• Changing bit from 1 to 0:

$$\hat{C}_{1\to 0} = C_{1\to 0} + \Delta \Phi = 1 - 1 \le 0 \ .$$

Increment: Let k denotes the number of consecutive ones in the least significant bit-positions. An increment involves k (1 → 0)-operations, and one (0 → 1)-operation.

Hence, the amortized cost is $k\hat{C}_{1\rightarrow 0} + \hat{C}_{0\rightarrow 1} \le 2$.



Splay Trees

potential function for splay trees:

- size $s(x) = |T_x|$
- rank $r(x) = \log_2(s(x))$
- $\Phi(T) = \sum_{v \in T} r(v)$

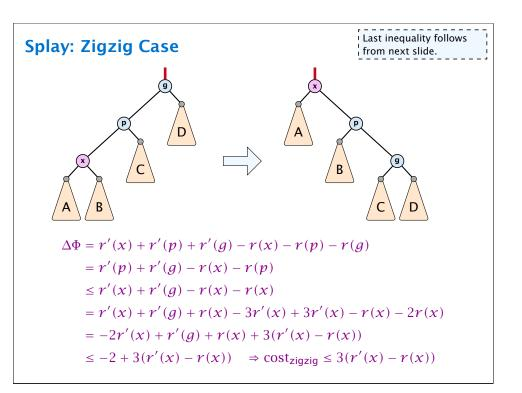
amortized cost = real cost + potential change

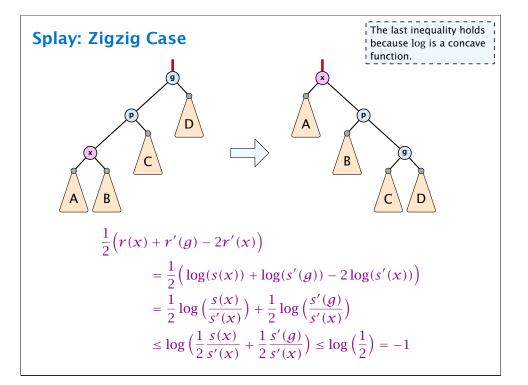
The cost is essentially the cost of the splay-operation, which is 1 plus the number of rotations.

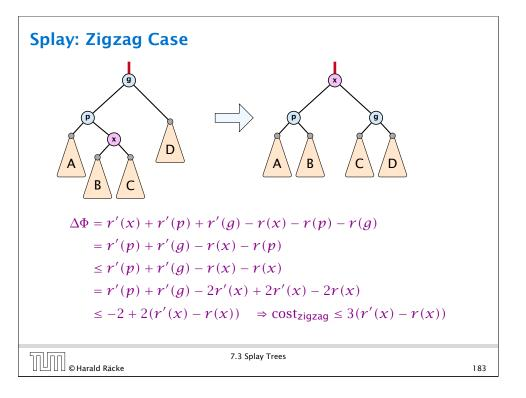
Harald Räcke

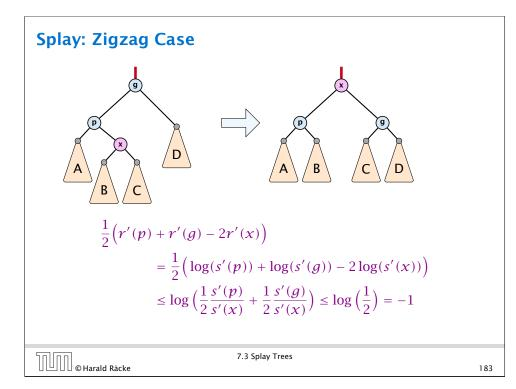
7.3 Splay Trees

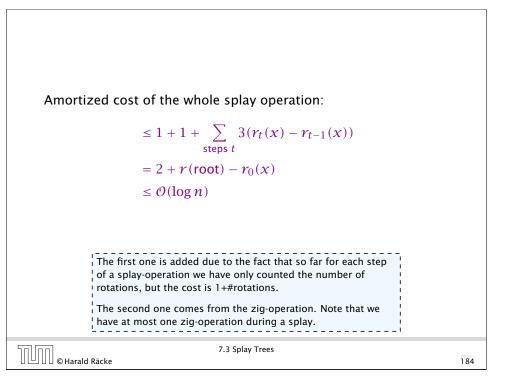
180











Splay Trees	
Bibliography	
7.3 Splay Trees	185



